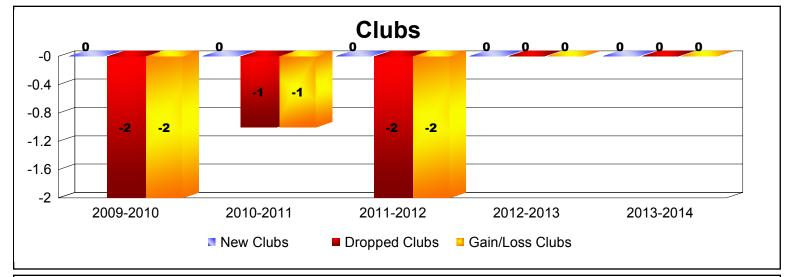
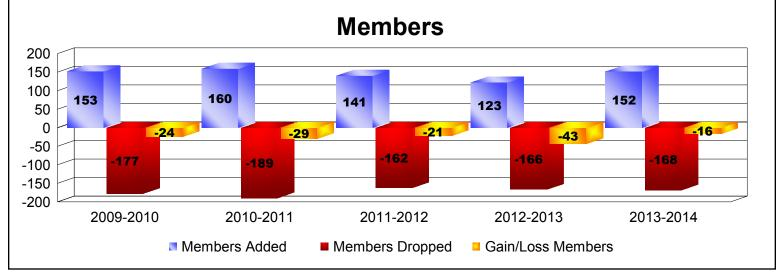
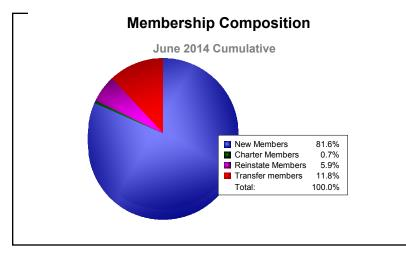
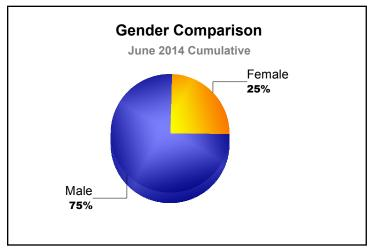
District 105SE As of June 2014 Cumulative

Year	New Clubs	Dropped Clubs	Gain/ Loss Clubs	New Members	Charter Members	Reinstate Members	Transfer Members	Total Member Added	Total Members Dropped	Gain/ Loss Members
2009-2010	0	-2	-2	133	0	5	15	153	-177	-24
2010-2011	0	-1	-1	121	0	20	19	160	-189	-29
2011-2012	0	-2	-2	129	0	2	10	141	-162	-21
2012-2013	0	0	0	109	1	1	12	123	-166	-43
2013-2014	0	0	0	124	1	9	18	152	-168	-16
Average	0	-1	-1	123	0	7	15	146	-172	-27









MBR0065 Page 1 of 1 9/2/2014 12:29:32PM